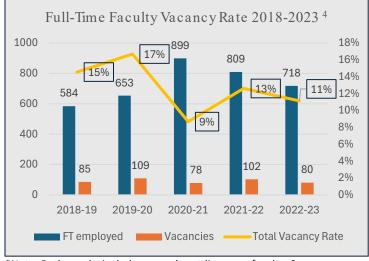
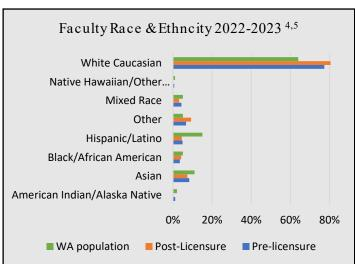
Washington Nurse Faculty **2024** Data Snapshot



Washington Nurse Faculty by the Numbers Education 2022-2023 1,4,5						
Nurse Faculty Count		Pre-Licensure		Post-Licensure		
		Full-time 492		Full-time 226		
		Part-time 537		Part-time 132		
Faculty Diversity		Pre-	WA	Post-	WA	
		Licensure ⁴	Population 5	Licensure ⁴	Population ⁵	
	White/Caucasian	77.3%	64.2%	80.6%	64.2%	
	Racial or Ethnic Minority	22.7%	38.4%	22.6%	38.4%	
	Male	12%	50.4%	23%	50.4%	
Faculty Highest Education		Pre-Licensure		Post-Licensure		
Masters		61%		25%		
	PhD	10%		31%		
	DNP	11%		28%		
	Non-nursing Doctorate	2%		15%		
Faculty Age (full-time)		Pre-Licensure		Post-Licensure		
	40 years and younger	21%		16%		
	41-50 years	31%		32%		
	51-60 years	26%		28%		
	61-70 years	18%		18%		
	71 years and older	4%		6%		
Community College Nurse Faculty		Pre-Licensure		Post-Licensure		
9-month Salary Average		\$93,508		\$87,520		
University Nurse Faculty Salary		Pre-Licensure		Post-Licensure		
9-month Salary Average		\$83,641		\$94,616		
Washington Nurse Faculty Vacancy Rate		Pre-Licensure		Post-Licensure		
		8%		18%		

DNP: Doctor of Nursing Practice





*Note: Both graphs include pre and post licensure faculty. Source:

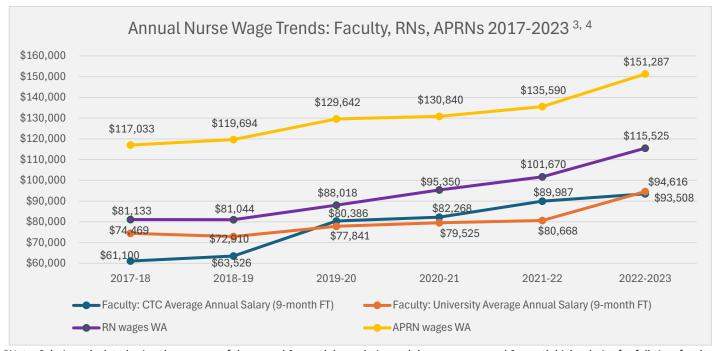
Washington State Board of Nursing Annual Education Survey (2022-2023 academic year).

Washington Nurse Faculty **2024** Data Snapshot



Washington Nurse Faculty Demand by the Numbers 2023 ³				
Number of Faculty Jobs in 2023	1,510			
Projected Number of Faculty Jobs in 2027	1,761			
Projected Number of Faculty Jobs in 2032	1,964			

RN: Registered Nurse(s), ARNP: Advance Registered Nurse Practitioner(s)



^{*}Note: Salaries calculated using the average of the annual 9-month low salaries and the average annual 9-month high salaries for full-time faculty.

References

- (1) Washington State Board of Nursing (2024). Education Data Dashboard.
- (2) Washington State Board of Nursing (2024). <u>Licensing Dashboard</u> (updated 11/6/2024), <u>Workforce Dashboard</u> (updated 11/6/2024
- (3) Washington Employment Security Department 2024 Occupational Employment and Wage Estimates, 2022-2032 Long-Term Occupational Projections (alternative state specific)
- (4) Washington State Board of Nursing Annual Education Survey (2022-2023 academic year).
- (5) U.S. Census Bureau Quick Facts Washington (2024).